

MOTIVE T-145 PLUS

MODEL	T-145 Plus with Flip Top
VOLTAGE	6
MATERIAL	Polypropylene
DIMENSIONS	Inches (mm)
BATTERY	Deep-Cycle Flooded/Wet Lead-Acid Battery
COLOR	Maroon
WATERING	No Watering System Available





6 VOLT

PHYSICAL SPECIFICATIONS

BCI	MODEL NAME	VOLTAGE	CELL(S)	TERMINAL TYPE ^G		DIMENSIONS ^c INCHES (mm)			
00011		C		1.0.0	LENGTH	WIDTH	HEIGHT F	70 (00)	
GC2H	T-145 PLUS	0	3	1, 2, 3	10.30 (262)	7.13 (181)	11.91 (303)	72 (33)	

ELECTRICAL SPECIFICATIONS

CRANKING PE	CRANKING PERFORMANCE CAPACITY ^A MINU		^A MINUTES	CAPACITY ^B AMP-HOURS (Ah)		ENERGY (kWh)	INTERNAL RESISTANCE (m Ω)	SHORT CIRCUIT CURRENT (amps)		
C.C.A. ^D @ 0°F (-18°C)	C.A. ^e @ 32°F (0°C)	@ 25 Amps	@ 75 Amps	5-Hr	10-Hr	20-Hr	100-Hr	100-Hr		
_	—	530	145	215	239	260	287	1.72	—	—

CHARGING INSTRUCTIONS

CHARGER VOLTAGE SETTINGS (AT 77°F/25°C)							
SYSTEM VOLTAGE	6V	12V	24V	36V	48V		
Bulk Charge	7.41	14.82	29.64	44.46	59.28		
Float Charge	6.75	13.50	27.00	40.50	54.00		
Equalize Charge	8.10	16.20	32.40	48.60	64.80		

Do not install or charge batteries in a sealed or non-ventilated compartment. Constant under or overcharging will damage the battery and shorten its life as with any battery.

CHARGING TEMPERATURE COMPENSATION

SUBTRACT
0.005 volt per cell for every 1°C above 25°C 0.0028 volt per cell for every 1°F above 77°F

OPERATING TEMPERATURE	SELF DISCHARGE
-4°F to 113°F (-20°C to +45°C). At temperatures below 32°F (0°C) maintain a state of charge greater than 60%.	5 – 15% per month depending on storage temperature conditions.

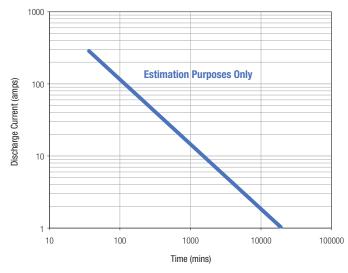
RECYCLE RESPONSIBLY



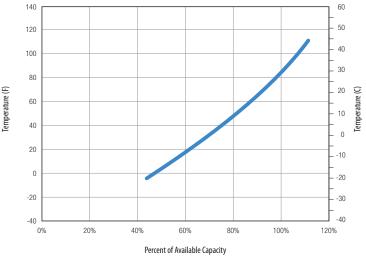
STATE OF CHARGE MEASURE OF OPEN-CIRCUIT VOLTAGE

PERCENTAGE CHARGE	SPECIFIC GRAVITY	CELL	6 VOLT
100	1.277	2.122	6.37
90	1.258	2.103	6.31
80	1.238	2.083	6.25
70	1.217	2.062	6.19
60	1.195	2.040	6.12
50	1.172	2.017	6.05
40	1.148	1.993	5.98
30	1.124	1.969	5.91
20	1.098	1.943	5.83
10	1.073	1.918	5.75

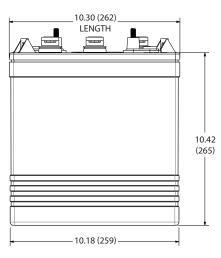
TROJAN T-145 PLUS PERFORMANCE

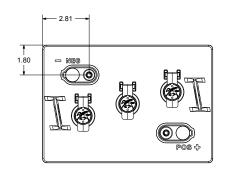


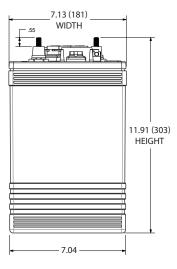
PERCENT CAPACITY VS. TEMPERATURE 60 50 40



BATTERY DIMENSIONS (shown with EHPT)







TERMINAL CONFIGURATIONS⁶

	1	ELPT EMBEDDED LOW PROFILE TERMINAL			2 EH	IPT	EMBEDDED HIGH PROFILE TERMINAL		
	Terminal Height Inches (mm) 1.22 (31) Torque Values in-Ib (Nm) 95 - 105 (11 - 12) Bolt 5/16"						Terminal Height Inches (mm) 1.50 (38) Torque Values in-Ib (Nm) 95 – 105 (11 – 12) Bolt 5/16"		
	3 EAPT EMBEDDED AUTOMOTIVE POST TERMINAL						·		
		Terminal Height Inches (mm) 0.95 (24) Torque Values in-Ib (Nm) 50 – 70 (5.6 – 7.9)							
 A. The number of minutes a battery can deliver when discharged at a constant rate at 80°F (27°C) and maintain a voltage above 1.75 W/cell. Capacities are based on peak performance. B. The amount of amp-hours (An) a battery can deliver when discharged at a constant rate at 80°F (27°C) and maintain a voltage above 1.75 W/cell. Capacities are based on peak performance. C. Dimensions may vary depending on type of handle or terminal. Batteries should be mounted with 0.5 inches (12.7 mm) spacing minimum. C. C.A. (Cold Cranking Amps) - the discharge load in amperes which a new, fully charged battery can maintain for 30 seconds at 0°F (-18°C) at a voltage above 1.2 W/cell. 					V/cell. This is somet	times refer m of the b	arge load in amperes which a new, fully charged battery can maintain for 30 seconds at 32°F (0°C) at a voltage above rred to as marine cranking amps @ 32°F or M.C.A. @ 32°F. attery to the highest point on the battery. Heights may vary depending on type of terminal. ee only.		



Designed in compliance with applicable BCI, DIN, BS and IEC standards. Tested in compliance to BCI and IEC standards.

800.423.6569 / +1.562.236.3000 / trojanbattery.com TROJAN

© 2019 Trojan Battery Company, LLC. All rights reserved. Trojan Battery Company is not liable for damages that may result from any information provided in or omitted from this publication, under any circumstances. Trojan Battery Company reserves the right to make adjustments to this publication at any time, without notice or obligation.