

# **MOTIVE J185E-AC**

MODEL	J185E-AC with Bayonet Cap
VOLTAGE	12
MATERIAL	Polypropylene
DIMENSIONS	Inches (mm)
BATTERY	Deep-Cycle Flooded/Wet Lead-Acid Battery
COLOR	Maroon
WATERING	HydroLink™ Watering System



## **12 VOLT**

#### **PHYSICAL** SPECIFICATIONS

BCI	MODEL NAME	VOLTAGE	CELL(S)	TERMINAL TYPE <sup>6</sup>	DIMENSIONS <sup>©</sup> INCHES (mm)			WEIGHT <sup>+</sup> LBS. (kg)		
001		10	c	7.0	LENGTH	WIDTH	HEIGHT F	100 (40)		
921	J185E-AC	12	0	7,9			15.41 (391)	6.90 (175)	15.20 (386)	102 (46)

#### **ELECTRICAL SPECIFICATIONS**

CRANKING PERFORMANCE		CAPACITY <sup>A</sup> MINUTES		CAPACITY <sup>B</sup> AMP-HOURS (Ah)		ENERGY (kWh)	INTERNAL RESISTANCE (m $\Omega$ )	SHORT CIRCUIT CURRENT (amps)		
C.C.A. <sup>D</sup> @ 0°F (-18°C)	C.A. <sup>e</sup> @ 32°F (0°C)	@ 25 Amps	@ 75 Amps	5-Hr	10-Hr	20-Hr	100-Hr	100-Hr		
_	_	312	82	144	160	175	194	2.33		—

#### **CHARGING** INSTRUCTIONS

CHARGER VOLTAGE SETTINGS (AT 77°F/25°C)							
SYSTEM VOLTAGE	12V	24V	36V	48V			
Bulk Charge	14.82	29.64	44.46	59.28			
Float Charge	13.50	27.00	40.50	54.00			
Equalize Charge	16.20	32.40	48.60	64.80			

Do not install or charge batteries in a sealed or non-ventilated compartment. Constant under or overcharging will damage the battery and shorten its life as with any battery.

### **CHARGING TEMPERATURE** COMPENSATION

MADE IN THE

UBTRACT
.005 volt per cell for every 1°C above 25°C .0028 volt per cell for every 1°F above 77°F

OPERATING TEMPERATURE	SELF DISCHARGE
-4°F to 113°F (-20°C to +45°C). At temperatures below 32°F (0°C) maintain a state of charge greater than 60%.	5 – 15% per month depending on storage temperature conditions.

#### **RECYCLE** RESPONSIBLY



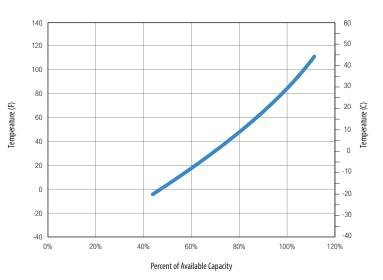
## **STATE OF CHARGE** MEASURE OF OPEN-CIRCUIT VOLTAGE

PERCENTAGE CHARGE	SPECIFIC GRAVITY	CELL	12 VOLT
100	1.277	2.122	12.73
90	1.258	2.103	12.62
80	1.238	2.083	12.50
70	1.217	2.062	12.37
60	1.195	2.040	12.24
50	1.172	2.017	12.10
40	1.148	1.993	11.96
30	1.124	1.969	11.81
20	1.098	1.943	11.66
10	1.073	1.918	11.51

#### **TROJAN J185E-AC PERFORMANCE**

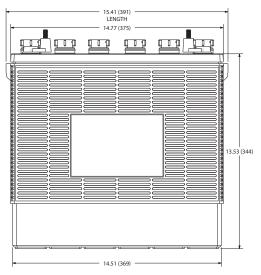
## 1000 **Estimation Purposes Only** 100 Discharge Current (amps) 10 1 10 100 1000 10000 Time (mins)

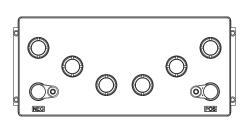
# PERCENT CAPACITY VS. TEMPERATURE

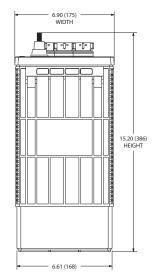


C.A. (Cranking Amps) - the discharge load in amperes which a new, fully charged battery can maintain for 30 seconds at 32°F (0°C) at a voltage above 1.2 V/cell. This is sometimes referred to as marine cranking amps @ 32°F or M.C.A. @ 32°F.
Height taken from bottom of the battery to the highest point on the battery. Heights may vary depending on type of terminal.
Terminal images are representative only.

#### BATTERY DIMENSIONS (shown with WNT)







#### **TERMINAL** CONFIGURATIONS<sup>6</sup>

7	UT	UNIVERSAL TERMINAL	9	WNT	WINGNUT TERMINAL
	9	<b>Terminal Height Inches (mm)</b> 1.10 (28) <b>Torque Values in-Ib (Nm)</b> 95 – 105 (11 – 12) <b>Bolt</b> 5/16"		0	<b>Terminal Height Inches (mm)</b> 1.50 (38) <b>Torque Values in-Ib (Nm)</b> 95 – 105 (11 – 12) <b>Bolt</b> 5/16

The number of minutes a battery can deliver when discharged at a constant rate at 80°F (27°C) and maintain a voltage above Α.

- To Vicell Capacities are based on peak performance. The amount of amp-hours (Ah) a battery can deliver when discharged at a constant rate at 80°F (27°C) and maintain a voltage above 1.75 V/cell. Capacities are based on peak performance. в.
- Dimensions may vary depending on type of handle or terminal. Batteries should be mounted with 0.5 inches (12.7 mm) spacing minimum.
- C. D. C.C.A. (Cold Cranking Amps) - the discharge load in amperes which a new, fully charged battery can maintain for 30 seconds at 0°F (-18°C) at a voltage above 1.2 V/cell.



Designed in compliance with applicable BCI, DIN, BS and IEC standards. Tested in compliance to BCI and IEC standards.



#### 800.423.6569 / +1.562.236.3000 / trojanbattery.com

H. Weight may vary.