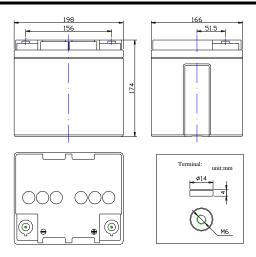


Specifications

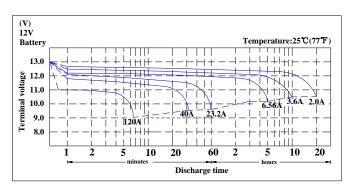
Nor	minal Voltage	12V		
Rated Cap	pacity (20 hour rate)	40AH		
Dimension	Total Height (with terminals)	174mm(6.85inches)		
	Height	174mm(6.85 inches)		
	Length	198mm(7.80 inches)		
	Width	166mm(6.54inches)		
	Weight	Approx.13.4kg (29.54lbs)		

Characteristics

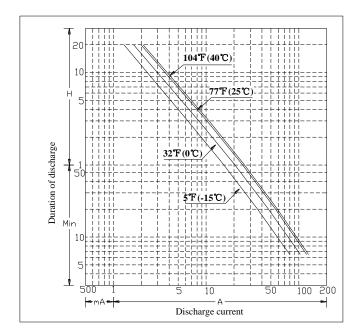
Capacity 77°F (25°C)		20 hour ra	40AH				
		10 hour ra	36AH				
		5 hour ra	32.8AH				
Internal Resistance			Full charge	9 mΩ			
Capacity affected			104°F (40°C	102%			
			77°F(25°C)	100%			
by Temperature (20 hour rate)		32 T (0℃)	85%				
		5°F (-15°C)		65%			
Self-Discharge 77F(25°C)		Capacity after 3 month storage		91%			
		Capacity after 6 month storage		82%			
		Capacity a	64%				
Standard Terminal			M6				
Max. Discharge			600A (5s)				
Current 77°F(25°C)		000A (58)					
Performance		Crank 30-sec amps to	320				
		(Cold Cra	275			
Reserve Capacity			ity	@ 25Amps	53Min		
(Minutes to 10.5V at 80 F (27 °C)			0 ° F(27°C)	@ 75Amps	-		
Charging (Constant Voltage)	Cycle		Initial Charging Current 8A Or Small				
			14.5V~14.9V/77℉(25℃)				
	Flo	oat	13.6V~13				



Discharge characteristics $77^{\circ}F(25^{\circ}C)$



Duration of discharge vs. Discharge current



Constant Current Discharge Rating Amperes @ 77 °F(25°C)

Cut off voltage V/cell	15M	30M	45M	1H	2Н	3Н	5H	8H	10H	12H	20H	24H
1.75V	60	38	28	22.7	12.0	9.1	6.3	4.4	3.60	3.07	2.00	1.67

FULLRIVER

DC BATTERIES